

A summary of the adult social care sector and workforce in Yorkshire and the Humber

2022/23



A summary of the adult social care sector and workforce in Yorkshire and the Humber



Skills for Care is the strategic workforce development and planning body for adult social care in England. We work with employers, Government, and partners to ensure social care has the right people, skills, and support required to deliver the highest quality care and support, now and in the future. Our role is to respond and adapt to the emerging trends and needs within social care, using data and evidence to drive forward wide scale change.

The information within this summary has been produced by Skills for Care using the Adult Social Care Workforce Data Set (ASC-WDS). We use the data collected by the ASC-WDS to create workforce models that, in turn, allow for estimates of the whole adult social care workforce and its characteristics to be produced. The * notation indicates a figure has been suppressed.

Throughout this report, charts and tables will display rounded whole numbers and percentages. Therefore, it should be noted that charts and tables may not always total to 100%.

The independent sector information in this report was collected between April 2022 and March 2023, and local authority information dates from September 2022.

Karen Morse, Head of area:

I'm pleased to be able to share this key intelligence for Yorkshire and Humber. Workforce is the primary challenge for social care. These data will enable analysis vital to the sector at a local, regional and national level and inform workforce planning, sector reform and policy decisions. We can better understand where we need to focus and direct our support more effectively. Current adult social care reforms will require a solid understanding of the workforce to make a significant and lasting change. This rich intelligence would not be available without the time and effort spent by Adult Social Care employers to provide data to the Adult Social Care Workforce Data Set and I sincerely thank all those who contribute to it.

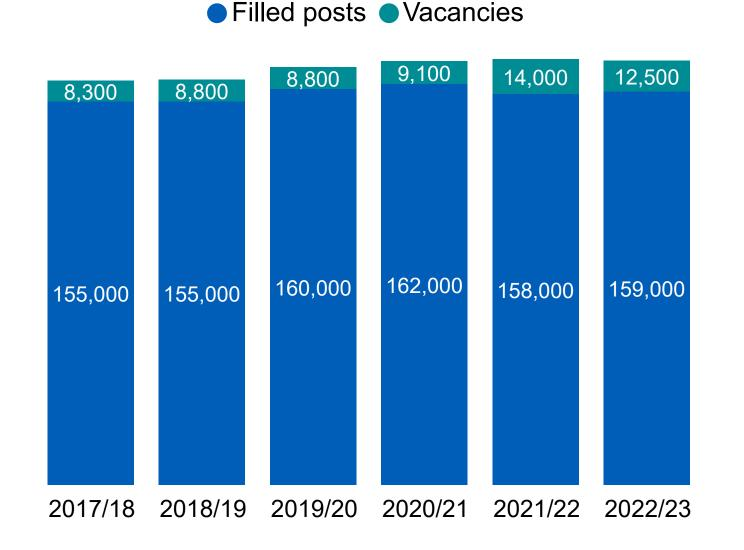
A summary of the adult social care sector and workforce in Yorkshire and the Humber, 2022/23



Size and Structure of the workforce

In 2022/23 the adult social care sector in the **Yorkshire and the Humber** region had an estimated **1,500** organisations with **3,700** care-providing locations. The total number of posts was **171,000** (a change of -650 from 2021/22). Of these posts, **159,000** were currently filled by a person, called 'filled posts' (0.4 % change since 2021/22) and **12,500** were vacant posts (vacancies) that employers were actively seeking to recruit somebody into (a change of -9.9 % since 2021/22).

Number of posts from 2017/18 to 2022/23 (all sectors)



Recruitment and retention

Skills for Care estimate that the staff turnover rate in the Yorkshire and the Humber region was **29.9%.** Not all turnover resulted in workers leaving the sector, since **66 %** of starters were recruited from within the adult social care sector. Therefore although employers need to recruit to these posts, the sector retains their skills and experience.



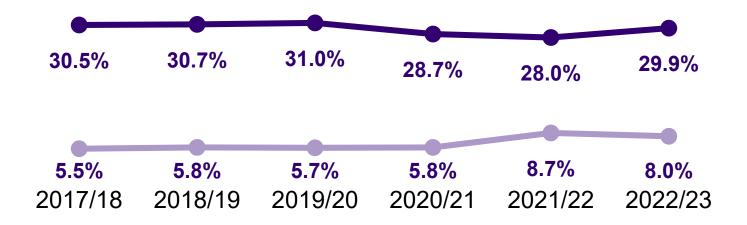
The vacancy rate in the Yorkshire and the Humber region was **8.0%** which equates to around **11,000** vacant posts. The Vacancy rate peaked in 2021/22 before decreasing slightly in 2022/23.

Turnover and vacancy rate trends

- Vacancy rate ----- Turnover

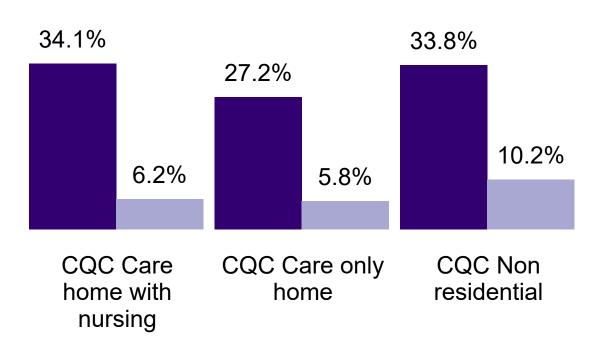
In the Yorkshire and the Humber region there were an estimated 136,000 filled posts split between local authorities (14,800) and the independent sector (121,000).

From this point the figures in this report refer to the **136,000** filled posts in the independent and local authority sectors in the Yorkshire and the Humber region only. Filled posts for direct payment recipients and adult social care related posts in the NHS are not included.



Turnover and vacancy rates varied between service type in the Yorkshire and the Humber region as shown in the chart below in 2022/23.

Turnover rate and vacancy rate by service type



Turnover rate Vacancy rate

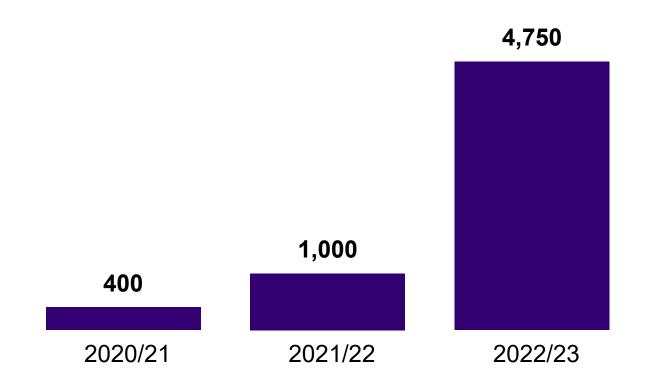
Recruitment and retention

The starters rate in the Yorkshire and the Humber region between 2021/22 and 2022/23 changed from 29.9 % to 31.9%. This varied regionally but is still lower than the peak of 2018/19 and 2019/20.

The starters rate in England for **2022/23** was **32.2%** which is a **1.4** percentage point increase from the previous year.

The chart below shows data for direct care providing roles in the independent sector. International recruitment has increased in 2022/23. This is mostly due to care workers being added to the Shortage Occupation List in February 2022. Note that these figures include those on a Health and Care Worker visa and those arriving by other routes.

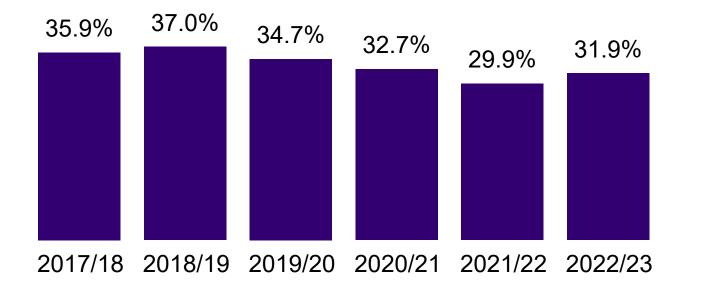
International recruitment in Yorkshire and the Humber



Employment overview

The majority (90 %) of the workforce in the Yorkshire and the Humber region were employed on permanent contracts. Over half of the workforce (53 %) usually worked full-time hours and **47** % were part-time.

Starters rate trends



The Yorkshire and the Humber region had an estimated sickness rate of 6.9 days per employee.





Adult social care has an experienced 'core' of workers. Workers in the Yorkshire and the Humber region had on average 9.7 years of experience in the sector and 76 % of the workforce had been working in the sector at least three years.

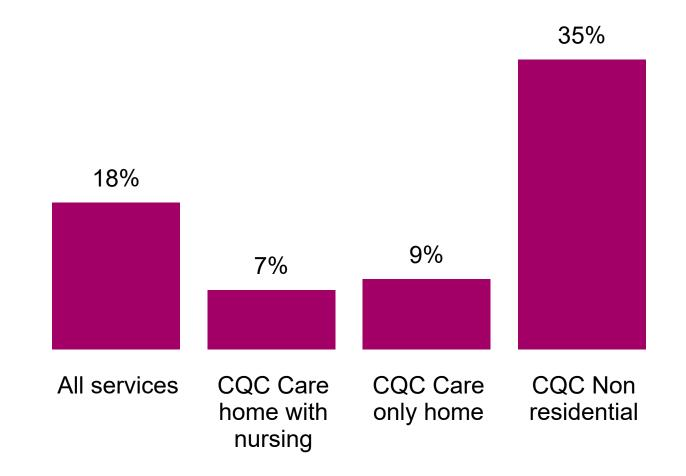
For more information about changes in the workforce since March 2023 please see our monthly trackers on the Workforce Intelligence website.

www.skillsforcare.org.uk/Monthlytracking

For more information about challenges in workforce supply and demand and for a highlight of the most recent trends and changes, at England level, please see the opening section of the 'State of' the adult social care sector and workforce report available at: www.skillsforcare.org.uk/Stateof

In the Yorkshire and the Humber region around 18 % (or 24,500 filled posts) of the workforce were recorded as being employed on a zerohours contract. Non residential care services had the highest proportion of workers employed on zero-hours contracts at 35 %.

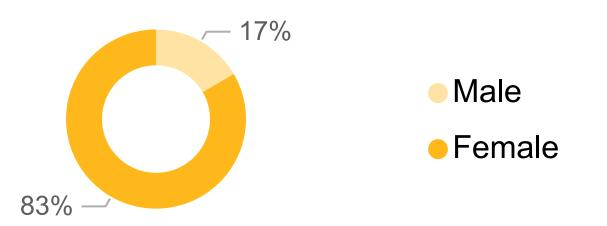
Zero-hours contracts by service



Demographics

The adult social care workforce comprised of **83** % of female workers in the Yorkshire and the Humber region, compared to 47% of the economically active population in England. Female workers were less likely to be in managerial roles, especially in senior management roles (70 %), compared to direct care providing roles (84 %).

Gender



The age distribution of the adult social care workforce in Yorkshire and the Humber was older than the economically active population. The average age of the adult social care workforce was 44.

Around (27 %) of adult social care workers were aged 55 and over, compared to 21% of the economically active population. From a workforce planning perspective, these workers may retire within the next ten years. Registered nurses remained one of the most diverse job roles, with 63 % of workers with a white ethnic background. Senior managers and occupational therapists were among the least ethnically diverse job roles (both reported 92 % and 82% respectively of workers with a white ethnic background.

<u>Pay</u>

For the purpose of this report the National Living Wage (NLW) of £9.50 per hour is referenced to match the period in which the data was collected. In April 2023, after the data in this report was analysed, the National Living Wage had increased to £10.42.

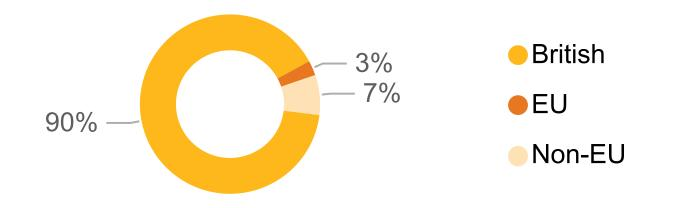
Nominal pay shows pay rates as they were at the time, whereas real term rates are adjusted to take inflation into account. Hourly rates are expressed in 2022/23 prices. As shown in the chart below, in the Yorkshire and the Humber region, real term pay increased until 2021/22 where it saw a decrease. It decreased further in 2022/23 due to high inflation over the period.

Care worker average pay, independent sector


—— Nominal Hourly Pay – – – Real Term Hourly Pay

In the Yorkshire and the Humber region around 90 % of the adult social care workforce were British, 3 % were of EU nationality and 7 % were of a non-EU nationality.

Nationality



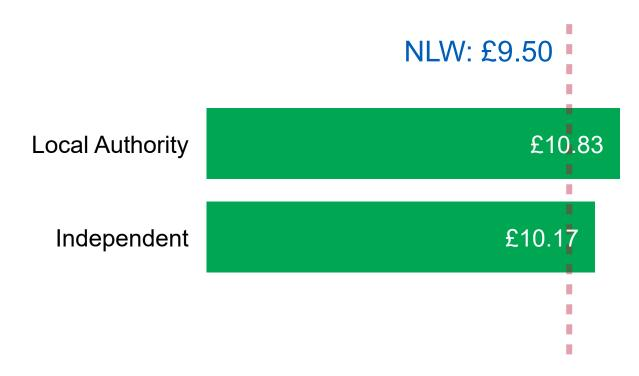
Staff with a white ethnic background made up 85 % of the adult social care workforce in the Yorkshire and the Humber region. People with an Asian/ Asian British ethnicity made up 6 % of the workforce, and the population. People with a Black / African /Caribbean / Black British ethnicity made up 7 % of the adult social care workforce.



2017/18 2018/19 2019/20 2020/21 2021/22 2022/23

Pay varies by sector as shown in the chart below, local authority pay is generally higher than independent sector pay.

Care worker average pay, 2022/23

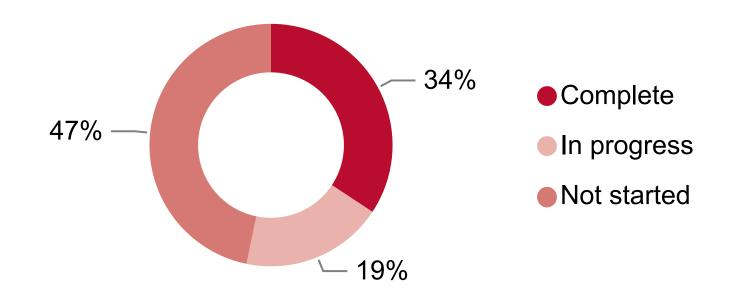


Qualifications and training

Skills for Care believe that everyone working in adult social care should be able to take part in learning and development so that they can carry out their roles effectively. Learning and development helps everyone to grow in the right skills and knowledge, enabling them to provide high-quality care and support.

In the Yorkshire and the Humber region around **53 %** of direct care-providing staff who had started work in the sector since January 2015, had engaged with (achieved, partially completed, or were working towards) the Care Certificate.

Direct care workers Care Certificate status

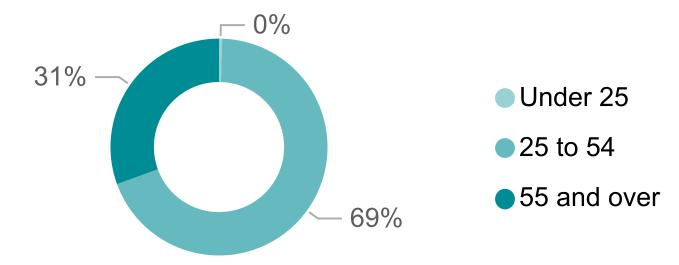


Around **52**% of direct care-providing staff held a relevant adult social care qualification in the Yorkshire and the Humber region.

Registered managers

In the Yorkshire and the Humber region the proportion of registered managers that were aged 55 and above was 31%, equivalent to around 700 workers. From a workforce planning perspective this is a concern as they may be close to retirement age.

Registered manager age band



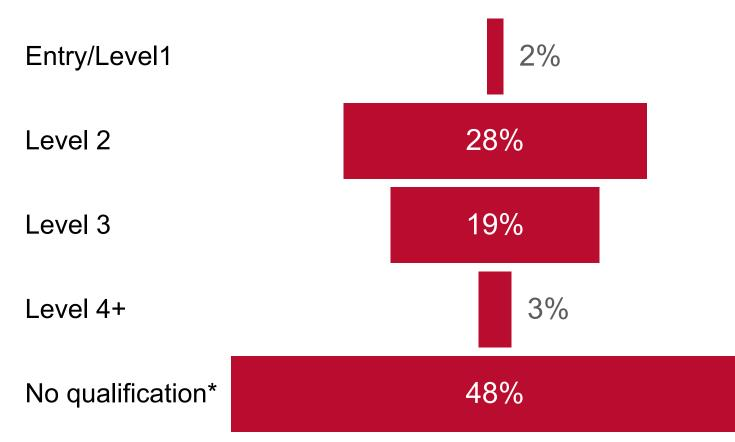
The proportion of registered managers in the Yorkshire and the Humber region that had a qualification that was Level 5 or above was **55%**.

The vacancy rate of registered managers decreased from 12.8% in 2021/22 to 9.3% in 2022/23. As at March 2023 there were around 240 vacant posts in the region.

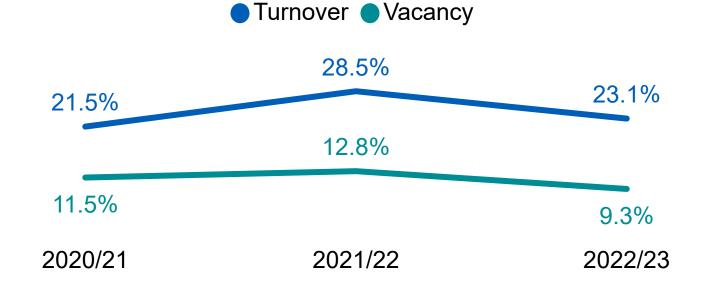
The turnover rate in 2022/23 was 23.1% which was lower than the rate for 2021/22 (28.5%) as shown in the chart below.

Registered manager turnover & vacancy rate

Direct care workers highest social care qualifications held



*No relevant social care qualification



Skills for Care **provide support** for registered managers, to find out more you can follow the links by clicking on the links below.

Registered manager networks



Developing new managers and deputies

<u>Membership for registered</u> <u>managers</u>



Factors affecting turnover

Using ASC-WDS information, we created machine learning models to assess which variables influenced adult social care workers' propensity to leave their posts. From this, key variables were identified that could be compared to turnover rates. The information below shows the relationship between these key variables and turnover between March 2022 and March 2023.

- A large proportion of staff turnover arose from workers leaving their posts soon after joining.
- Workers that travelled further were more likely to leave.
- The adult social care sector has found it difficult to retain younger workers.
- Workers were more likely to leave if they were employed on zero-hours contracts.
- Turnover rates were higher if the registered manager was new to their role.
- Likelihood of high turnover rates increased if the establishment had historically high turnover.
- Workers with high sickness rates were more likely to leave.
- Care workers paid above the minimum rate were less likely to leave their roles.
- Care workers who received regular training were less likely to leave their roles.

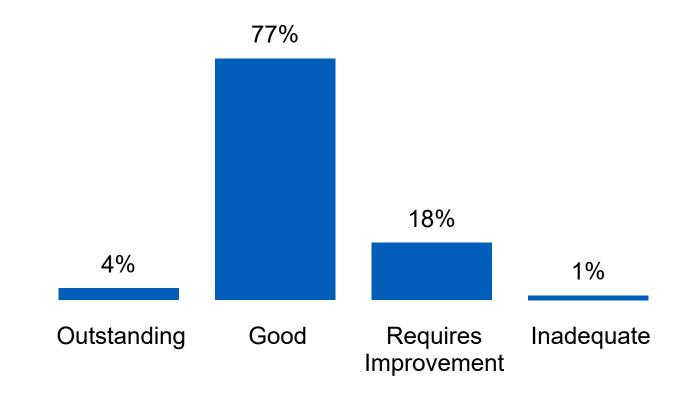
<u>CQC-regulated services</u>

As at March 2023, the Yorkshire and the Humber region contained 2,596 CQC-regulated services.



In the Yorkshire and the Humber region the majority of CQC ratings were reported as *good*, this was similar to across England where 79% of CQCregulated services were recorded as *good*.

CQC ratings - March 2023



LA and ICB level data

Interactive visualisations have been created at a LA and ICB level, to enable you to see and understand your workforce intelligence in a more visual way. One allows you to see your area in more detail and another to compare areas. To access the visualisations, please see www.skillsforcare.org.uk/localinformation

- Care workers with social care qualifications were also less likely to leave their roles.
- Care workers recruited internationally were less likely to leave than people recruited domestically.
- Care workers in a role with several positive employment factors were more likely to remain in post than care workers in a post that did not.

For more information please see Chapter 8 of 'The State of the adult social care sector and workforce, 2023' available at: www.skillsforcare.org.uk/Stateof

National level data

The state of the adult social care sector and workforce data visualisation and report can also be found on our website. This allows you to understand the adult social care sector at a national level.www.skillsforcare.org.uk/Stateof

Commission our services

Beyond the wealth of information already available publicly on our website you can commission the services of the Workforce Intelligence team to produce bespoke reports and analysis for your organisation or area.

www.skillsforcare.org.uk/Commission-our-services

For more information please email <u>analysis@skillsforcare.org.uk</u>

Skills for Care, West Gate 6 Grace Street, Leeds, LS1 2RP T: 0113 245 1716 skillsforcare.org.uk

